Summary Report - Jun 11, 2013

Survey: Exit Survey

1. What is your gender?

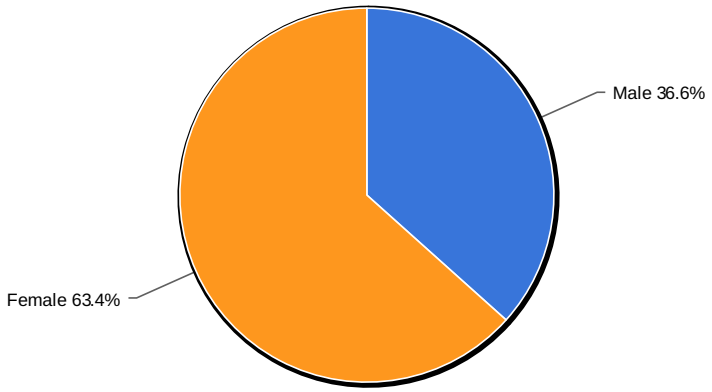

1. What is your gender?

Value	Count	Percent %
Male	170	36.6%
Female	294	63.4%

Statistics	
Total Responses	464

2. What is your ethnicity?

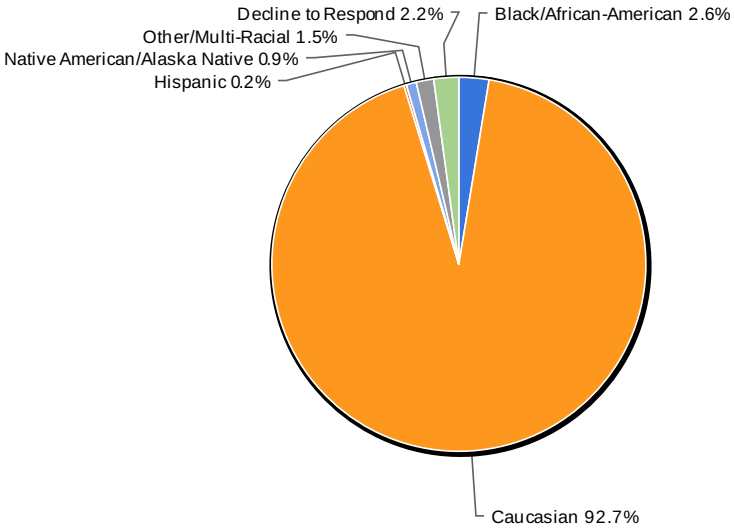

2. What is your ethnicity?

Value	Count	Percent %
Asian/Pacific Islander	0	0.0%
Black/African-American	12	2.6%

Statistics	
Total Responses	464

Caucasian	430	92.7%
Hispanic	1	0.2%
Native American/Alaska Native	4	0.9%
Other/Multi-Racial	7	1.5%
Decline to Respond	10	2.2%

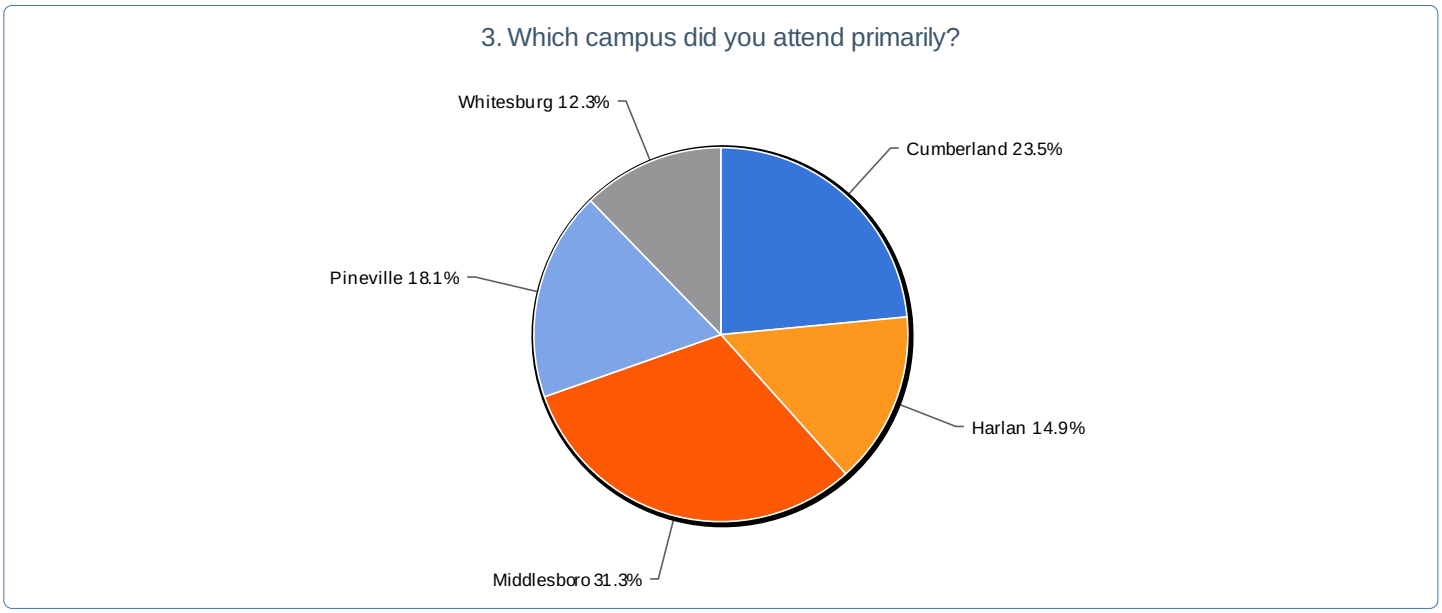

3. Which campus did you attend primarily?

Value	Count	Percent %
Cumberland	109	23.5%
Harlan	69	14.9%
Middlesboro	145	31.3%
Pineville	84	18.1%
Whitesburg	57	12.3%

Statistics	
Total Responses	464

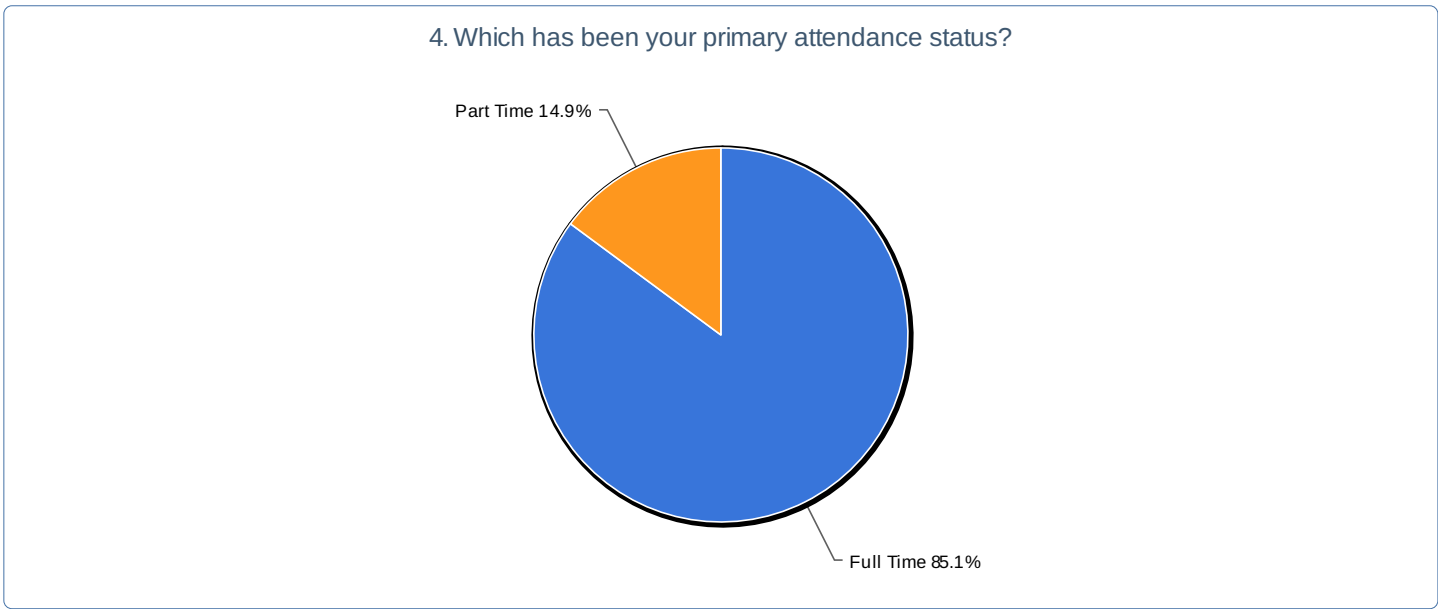

4. Which has been your primary attendance status?

Value	Count	Percent %
Full Time	395	85.1%
Part Time	69	14.9%

Statistics	
Total Responses	464

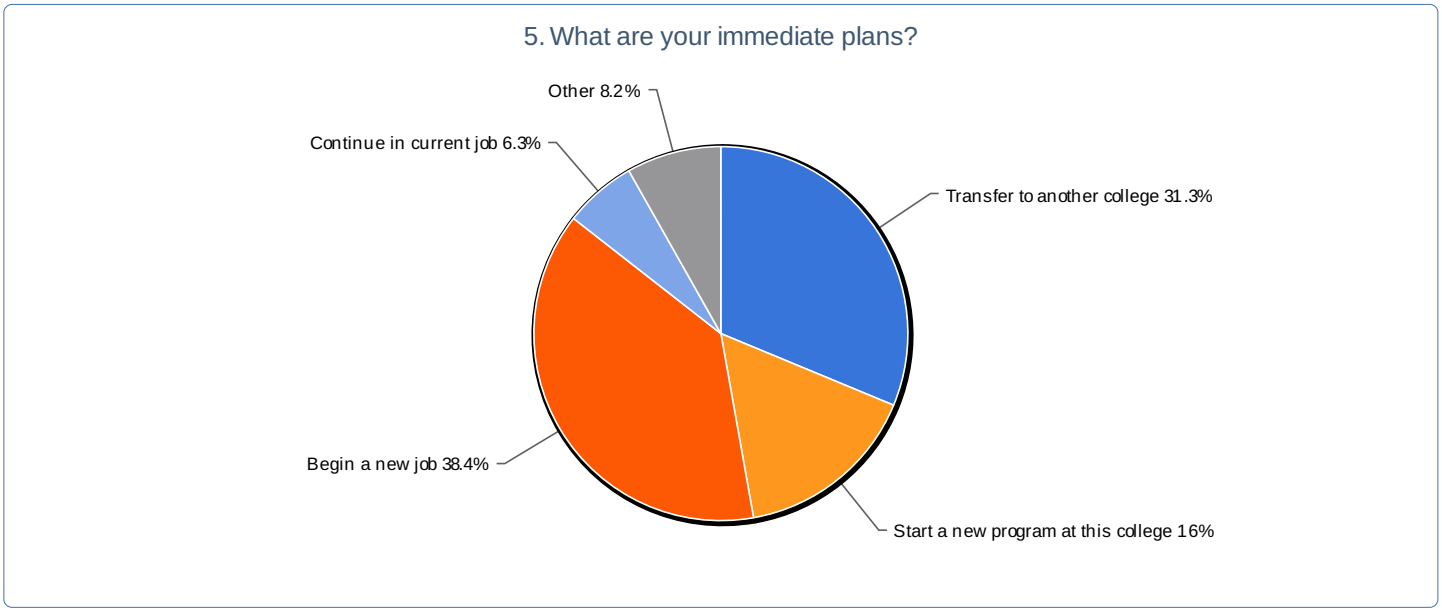

5. What are your immediate plans?

Value	Count	Percent %
Transfer to another college	145	31.3%
Start a new program at this college	74	16.0%
Begin a new job	178	38.4%
Continue in current job	29	6.3%
Other	38	8.2%

Statistics	
Total Responses	464

6. Rate your satisfaction of the following services/areas provided by the SKCTC.

	Very Satisfied	Satisfied	Neutral	Dissatisfied	Very Dissatisfied	Not Applicable	Responses
Admissions Office	**57.1%** 265	**33.2%** 154	**8.0%** 37	**1.1%** 5	**0.6%** 3	**0.0%** 0	**464**
Advising	**52.8%** 245	**31.0%** 144	**10.3%** 48	**3.0%** 14	**2.6%** 12	**0.2%** 1	**464**
Bookstore	**40.9%** 190	**30.8%** 143	**17.5%** 81	**6.3%** 29	**4.3%** 20	**0.2%** 1	**464**
Business Office	**53.4%** 248	**34.7%** 161	**10.8%** 50	**0.6%** 3	**0.4%** 2	**0.0%** 0	**464**
Computer Labs	**55.2%** 256	**32.5%** 151	**9.9%** 46	**1.3%** 6	**0.2%** 1	**0.9%** 4	**464**
Financial Aid Office	**47.2%** 219	**29.1%** 135	**12.1%** 56	**6.0%** 28	**4.5%** 21	**1.1%** 5	**464**
Library	**56.0%** 260	**29.7%** 138	**11.6%** 54	**0.6%** 3	**1.5%** 7	**0.4%** 2	**464**
Parking	**37.9%** 176	**26.1%** 121	**17.0%** 79	**9.9%** 46	**8.6%** 40	**0.4%** 2	**464**
Registration/Records Office	**53.7%**	**32.8%**	**11.4%**	**0.9%**	**1.1%**	**0.2%**	**464**

Registration/Records Office	249	152	53	4	5	1	464
Transfer Counseling	**44.8%** 208	**22.6%** 105	**21.3%** 99	**1.9%** 9	**1.1%** 5	**8.2%** 38	464
Tutoring/Academic Support	**48.3%** 224	**27.2%** 126	**15.9%** 74	**2.6%** 12	**1.3%** 6	**4.7%** 22	464

7. Select your program of study from the choices below.

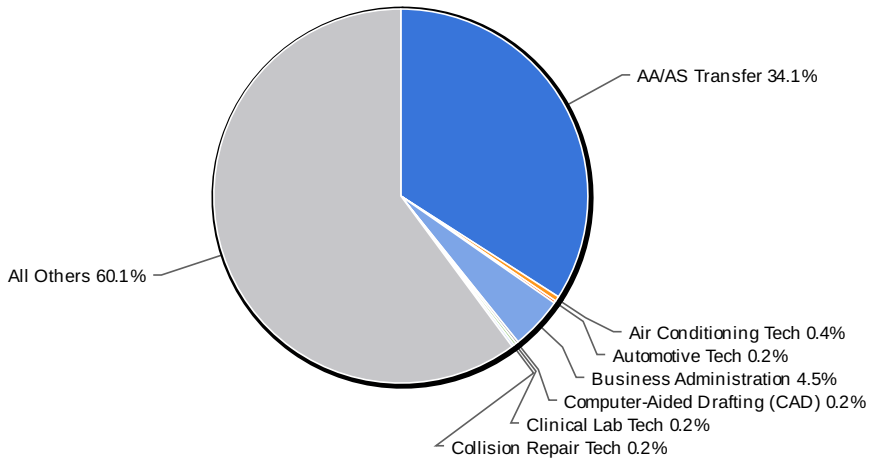

7. Select your program of study from the choices below.

Value	Count	Percent %
AA/AS Transfer	158	34.1%
Air Conditioning Tech	2	0.4%
Automotive Tech	1	0.2%
Business Administration	21	4.5%
Computer-Aided Drafting (CAD)	1	0.2%
Clinical Lab Tech	1	0.2%
Collision Repair Tech	1	0.2%
Construction Tech (Carpentry)	1	0.2%
Criminal Justice	12	2.6%
Diesel Tech	12	2.6%
Education	18	3.9%
Electrical Tech	2	0.4%
Heavy Equipment Operation	6	1.3%
Historic Information Management	0	0.0%
Industrial Maintenance	0	0.0%
Information Technology	2	0.4%
Machine Tool Tech	8	1.7%
Medical Assisting	22	4.7%
Nursing (PN)	37	8.0%
Nursing (RN)	70	15.1%
Physical Therapist Assistant	13	2.8%
Professional Craft: Pottery	0	0.0%
Radiography (Whitesburg)	8	1.7%

Statistics	
Total Responses	464

Radiography (Pineville)	22	4.7%
Respiratory Therapy (Whitesburg)	13	2.8%
Respiratory Therapy (Pineville)	18	3.9%
Surgical Tech	8	1.7%
Welding Tech	7	1.5%

8. Select the highest credential that you are receiving.

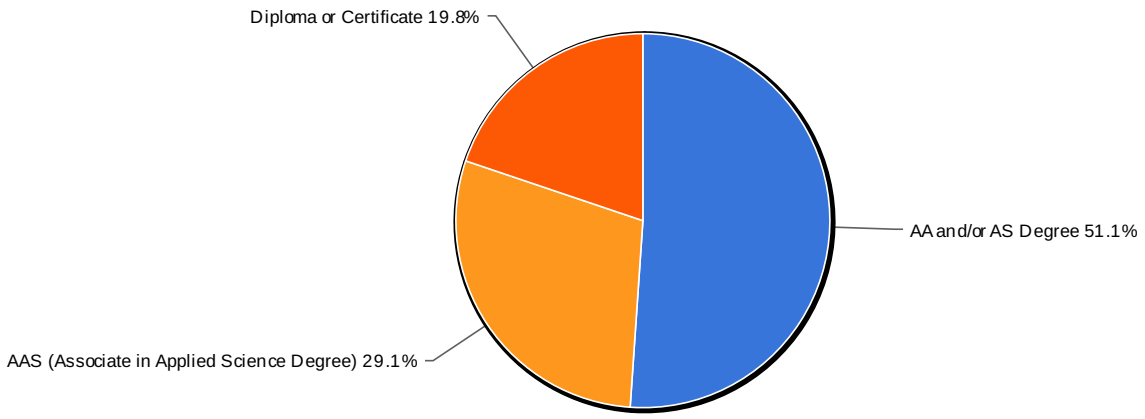

8. Select the highest credential that you are receiving.

Value	Count	Percent %
AA and/or AS Degree	237	51.1%
AAS (Associate in Applied Science Degree)	135	29.1%
Diploma or Certificate	92	19.8%

Statistics	
Total Responses	464
Sum	1,073.0
Avg.	2.3
StdDev	0.8
Max	3.0

9. As part of your program of study at this college, how often did you engage in the following instructional experiences?

	Frequently	Occasionally	Seldom	Never	Responses
Completed an assignment that integrated ideas/concepts from several sources	**72.8%** 271	**24.2%** 90	**2.2%** 8	**0.8%** 3	**372**
Applied mathematical skills/concepts to solve problems	**72.0%** 268	**25.8%** 96	**1.6%** 6	**0.5%** 2	**372**
Worked on a group project	**49.7%** 185	**37.4%** 139	**9.9%** 37	**3.0%** 11	**372**
Was able to transfer skills/concepts learned in one course to another course	**74.7%** 278	**23.4%** 87	**1.9%** 7	**0.0%** 0	**372**
Completed formal writing assignments	**74.5%** 277	**21.8%** 81	**3.2%** 12	**0.5%** 2	**372**
Contributed to class discussions	**77.7%** 289	**20.7%** 77	**1.6%** 6	**0.0%** 0	**372**
Was required to think critically about issues/problems	**84.1%** 313	**15.1%** 56	**0.8%** 3	**0.0%** 0	**372**

10. State how much you feel that your program of study at this college contributed to your educational development in the following areas.

	Huge Development	Considerable Development	Some Development	Little or no Development	Responses
Expressing your ideas in writing	50.5% 188	37.4% 139	9.4% 35	2.7% 10	372
Solving practical mathematical problems	55.4% 206	35.2% 131	8.1% 30	1.3% 5	372
Expressing your ideas verbally	55.1% 205	35.2% 131	8.1% 30	1.6% 6	372
Understanding mathematical concepts	55.4% 206	35.5% 132	7.8% 29	1.3% 5	372
Understanding scientific concepts	61.3% 228	30.4% 113	7.0% 26	1.3% 5	372
Understanding environmental issues	49.5% 184	34.7% 129	13.7% 51	2.2% 8	372
Utilizing computer technology	54.8% 204	30.1% 112	11.6% 43	3.5% 13	372
Understanding people of different cultures	52.3% 194	31.0% 115	13.2% 49	3.5% 13	371
Planning and carrying out projects	54.8% 204	34.7% 129	9.4% 35	1.1% 4	372
The ability to examine ethical issues	52.2% 194	32.5% 121	13.7% 51	1.6% 6	372
The ability to learn on my own	69.1% 257	23.7% 88	6.2% 23	1.1% 4	372

11. Rate your degree of satisfaction with the following aspects of your specific program of study.

	Very Satisfied	Satisfied	Neutral	Dissatisfied	Very Dissatisfied	Not Applicable	Responses
My program prepared me for employment or for further education.	57.5% 267	34.7% 161	5.2% 24	0.2% 1	0.4% 2	1.9% 9	464
My program met or exceeded my expectations.	54.5% 253	34.3% 159	8.4% 39	0.4% 2	0.9% 4	1.5% 7	464
My program provided practical experience that enhanced learning.	59.1% 274	32.1% 149	6.0% 28	0.9% 4	0.4% 2	1.5% 7	464
My program challenged me to think critically and to solve problems.	61.6% 286	30.6% 142	6.0% 28	0.2% 1	0.0% 0	1.5% 7	464
Equipment and training materials are up to date, functional, and appropriate for the field of study.	56.7% 263	30.8% 143	8.2% 38	1.9% 9	0.6% 3	1.7% 8	464
The training environment (including labs, shops, classrooms, etc.) supports learning.	59.7% 277	31.9% 148	5.8% 27	0.9% 4	0.0% 0	1.7% 8	464
The length of the program (time to complete) is appropriate for the program I completed.	57.5% 267	33.2% 154	6.5% 30	0.6% 3	0.4% 2	1.7% 8	464